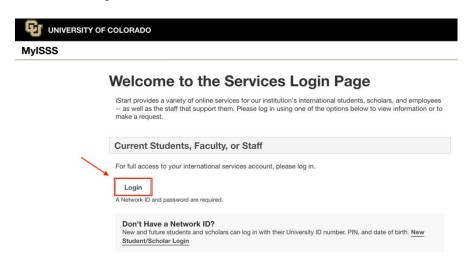
Accessing the J-1 Student Immigration Check-In E-Form in the MyISSS Portal

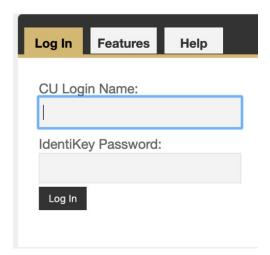
- 1. Open the portal at: https://isss.cu.edu
- 2. Select the login button



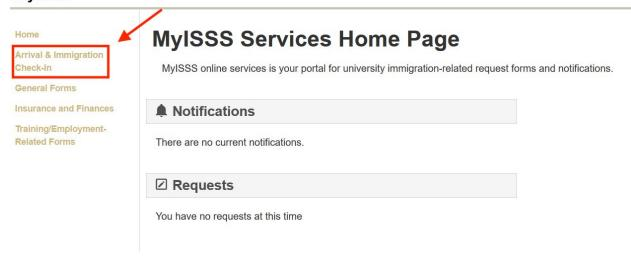
3. Select your campus



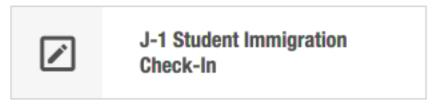
4. Login using your **IdentiKey**



From the main screen, select Arrival & Immigration Check-In in the left column MyISSS



6. You will be in the J-1 E-Form/Tasks Access section. Search for and select J-1 Student Immigration Check-In



- 7. You will see information about the forms that are part of the immigration check-in process:
 - Immigration Check-In Form
 - Required for all incoming students in J-1 status
 - Immigration Check-In Insurance Compliance Form
 - Required for all incoming students in J-1 status
 - Exchange Student Release of Information
 - Required for J-1 students participating in an Education Aboard exchange program
 - J-2 Dependent I-94 Submission Form
 - Only required for J-1 students who had a dependent accompany them to the U.S. in J-2 status
 - o Immigration Check-In Dependent Insurance Compliance Form
 - Only required if J-2 dependents accompanied you for J-1 program and they are not on the same insurance policy as you.
 - There are also links to the SSN Letter Request Forms
 - Required if you have on-campus employment, an assistantship, or a fellowship and need to apply for a Social Security Number (SSN)

J-1 Student Immigration Check-In

J-1 Student Immigration Check-In

This group includes all e-forms required to complete the J-1 student immigration check-in form process.

- · Immigration Check-In Form (REQUIRED)
 - You will be asked to upload your current passport and most recent I-94 arrival record.
 - · Instructions for accessing your I-94
- · Immigration Check-In Insurance Compliance Form (REQUIRED)
 - Required for all J-1 students in order to report comprehensive insurance with medical evacuation and repatriation coverage that
 meets J-1 regulatory requirements.
- · Exchange Student Release of Information (if applicable)
 - · Required for students participating in an Education Abroad exchange program at CU Boulder.
 - You must complete and sign the <u>Exchange Student Release of Information Form</u> (pdf) available on the ISSS website.
 - · You will need to upload the signed pdf in the Exchange Student Release of Information e-form.
- · J-2 Dependent I-94 Submission Form (if applicable)
 - Required for J-1 students with J-2 dependents who entered the U.S. to accompany them on their program
 - · You may submit this form multiple times, once for each dependent
 - · You will be asked to upload each dependent's I-94 arrival record
- Immigration Check-In J-2 Dependent Insurance Compliance Form (if applicable)
 - Required if J-2 dependents accompanied you for J-1 program and they are not on the same insurance policy as you.

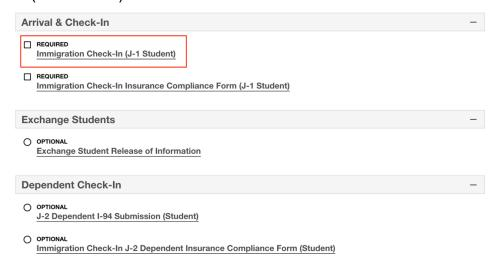
If you have been offered an on-campus assistantship, fellowship, or employment and do not already have a SSN, complete the applicable SSN Letter Request available in your MyISSS portal and noted below.

- SSN Letter Request for Assistantship/Fellowship
- · SSN Letter Request for On-Campus Employment

You must be enrolled full-time and upload a copy of your offer letter in order for ISSS to process the SSN Letter Request form.



- 8. Select "Start a New Request"
- You will a list of forms that are available to complete. Select "Immigration Check-In (J-1 Student)"



- 10. Fill out the fields in the form.
 - You will upload your current passport and most recent <u>I-94 arrival record</u> in the form.

Immigration Check-In (J-1 Student)

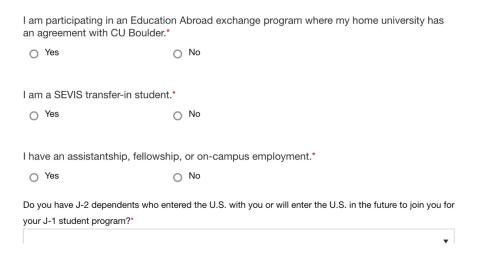
MAIN PAGE | J-1 Student Immigration Check-In

(*) Information Required

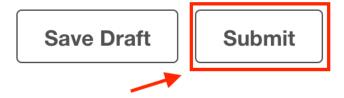
International students in J-1 status are required by federal regulations to complete a SEVIS immigration check-in within 30 days of the start date indicated on their DS-2019.

 Failure to complete the immigration check-in process will result in the termination of one's J-1 SEVIS record and the ability to legally pursue a degree in the United States.

Student Information



11. Once you complete the form, click on submit at the bottom of the form



- 12. Next, submit the *Immigration Check-In Insurance Compliance Form*.
 - Students who are not enrolled in the CU Gold Insurance are required to upload proof of comprehensive health insurance with medical evacuation and repatriation coverage.

Immigration Check-In Insurance Compliance Form (J-1 Student)

J-1 exchange visitors and accompanying J-2 dependents are required to maintain comprehensive medical insurance with evacuation and repatriation coverage that meets U.S. Department of States minimum requirements as outlined in 22CFR 62.14.

• Insurance coverage must be in effect from the start of the J-1 program through the end of the J-1 program with no lapses in coverage.

The willful failure to carry the required coverage or misrepresentation of insurance coverage will result in the termination of your J program and legal status in the United States.

The Policy Information I am Submitting Covers*

Please indicate the type of insurance coverage you are reporting:*

- 13. If you are participating in an Education Abroad exchange program, also complete the *Exchange Student Release of Information*.
 - You must complete and sign the <u>Exchange Student Release of Information</u> <u>Form</u> (pdf) and upload it in the form.

Exchange Student Release of Information

(*) Information Required

This form is required for J-1 students who are participating in an Education Abroad exchange program with the University of Colorado Boulder (CU Boulder).

• It allows CU Boulder to release your academic information (registration, course work, credit hours, and academic transcript) to your home institution.

Exchange Student Release of Information

Complete and sign the Exchange Student Release of Information Form available on the ISSS website.

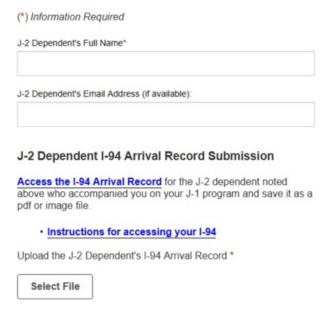
• You will be required to upload the signed form in upload field below.

Upload Signed Exchange Student Release of Information *

Select File

- 14. If J-2 dependents accompanied you to the U.S. for your program, complete a *J-2 Dependent I-94 Submission Form* for each J-2 dependent who entered the U.S. with you.
 - You will upload your dependent's <u>I-94 arrival record</u> in the form.

J-2 Dependent I-94 Submission (Student)



- 15. If J-2 dependent(s) accompanied you and they are not on the same insurance policy as you, also complete the *Immigration Check-In J-2 Dependent Insurance Compliance Form*.
 - You are required to upload proof of comprehensive health insurance with medical evacuation and repatriation coverage.

J-2 Dependent I-94 Submission

() Illioi illadioii ix	equired
J-2 Dependent's Fr	ull Name*
J-2 Dependent's E	mail Address (if available):
J-2 Depender	nt I-94 Arrival Record Submission
Mary Street, Square and Square an	Arrival Record for the J-2 dependent noted
pdf or image file.	mpanied you on your J-1 program and save it as a
	, , , , , , , , , , , , , , , , , , , ,
• Instruction	

16. If	you have an on-campus job, assistantship or fellowship and do not already
h	ave a social security number (SSN), also complete the appropriate SSN Letter
F	equest Form.

• International students working in the U.S. must obtain a SSN.